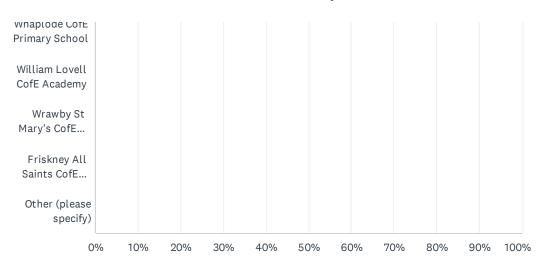
Q1 Which LAAT school does/do your child/children attend? If you have children at more than one LAAT school please provide a separate survey response for each school. If you would like to respond differently to the questions for each of your children, please repeat the survey for each child.

| | | Answer | ed: 49 | Skippe | ed: 0 | | |
|---------------------------------|--|--------|--------|--------|-------|--|--|
| | | | | | | | |
| Branston CofE Infant Academy | | | | | | | |
| Brown's CofE Primary Scho | | | | | | | |
| Coningsby St Michael's Co | | | | | | | |
| East Ravendale CofE Primary | | | | | | | |
| Harrowby CofE Infant School | | | | | | | |
| Ruskington Chestnut Str | | | | | | | |
| Spalding Parish CofE | | | | | | | |
| St Peter's CofE Primary | | | | | | | |
| Tattershall Holy Trinity | | | | | | | |
| The Canon Peter Hall C | | | | | | | |
| The Edenham CofE School | | | | | | | |
| The Morton CofE | | | | | | | |
| The National CofE Junior | | | | | | | |
| The Wainfleet Magdalen | | | | | | | |
| Ulceby St Nicholas Cof | | | | | | | |
| Weston St Mary CofE Primary | | | | | | | |
| W I I . O . CE | | | | | | | |

Parent/Carer Survey 2022



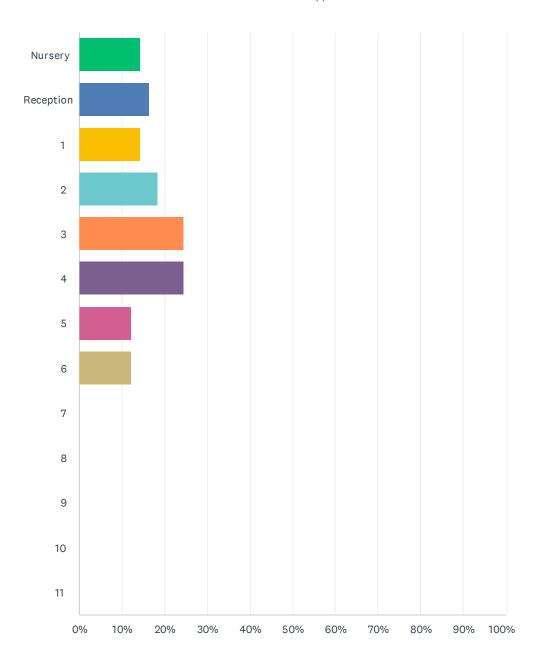
| ANSWER CHOICES | RESPONSES | |
|--|-----------|----|
| Branston CofE Infant Academy | 0.00% | 0 |
| Brown's CofE Primary School, Horbling | 0.00% | 0 |
| Coningsby St Michael's CofE Primary School | 0.00% | 0 |
| East Ravendale CofE Primary School Academy | 0.00% | 0 |
| Harrowby CofE Infant School | 0.00% | 0 |
| Ruskington Chestnut Street CofE Academy | 0.00% | 0 |
| Spalding Parish CofE Day School | 0.00% | 0 |
| St Peter's CofE Primary School | 0.00% | 0 |
| Tattershall Holy Trinity CofE Primary School | 0.00% | 0 |
| The Canon Peter Hall CofE Primary School | 100.00% | 49 |
| The Edenham CofE School | 0.00% | 0 |
| The Morton CofE (Controlled) Primary School | 0.00% | 0 |
| The National CofE Junior School | 0.00% | 0 |
| The Wainfleet Magdalen CofE/Methodist School | 0.00% | 0 |
| Ulceby St Nicholas CofE Primary School | 0.00% | 0 |
| Weston St Mary CofE Primary School | 0.00% | 0 |
| Whaplode CofE Primary School | 0.00% | 0 |
| William Lovell CofE Academy | 0.00% | 0 |
| Wrawby St Mary's CofE Primary School | 0.00% | 0 |
| Friskney All Saints CofE Primary School | 0.00% | 0 |
| Other (please specify) | 0.00% | 0 |
| TOTAL | | 49 |

Parent/Carer Survey 2022

| # | OTHER (PLEASE SPECIFY) | DATE |
|---|-------------------------|------|
| | There are no responses. | |

Q2 Which year group is/are your child/children in?



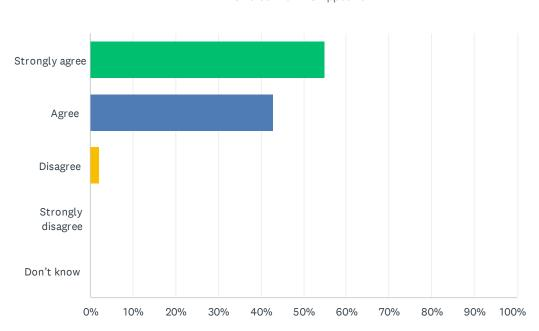


Parent/Carer Survey 2022

| ANSWER CHOICES | RESPONSES | |
|-----------------------|-----------|----|
| Nursery | 14.29% | 7 |
| Reception | 16.33% | 8 |
| 1 | 14.29% | 7 |
| 2 | 18.37% | 9 |
| 3 | 24.49% | 12 |
| 4 | 24.49% | 12 |
| 5 | 12.24% | 6 |
| 6 | 12.24% | 6 |
| 7 | 0.00% | 0 |
| 8 | 0.00% | 0 |
| 9 | 0.00% | 0 |
| 10 | 0.00% | 0 |
| 11 | 0.00% | 0 |
| Total Respondents: 49 | | |

Q3 My child is happy at this school.

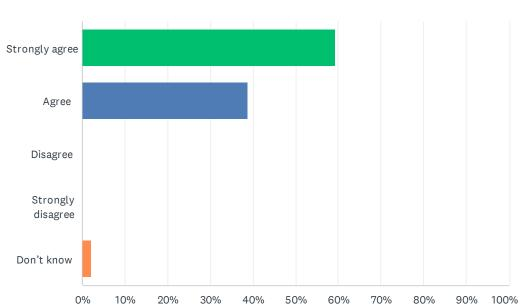




| ANSWER CHOICES | RESPONSES | |
|-------------------|-----------|----|
| Strongly agree | 55.10% | 27 |
| Agree | 42.86% | 21 |
| Disagree | 2.04% | 1 |
| Strongly disagree | 0.00% | 0 |
| Don't know | 0.00% | 0 |
| TOTAL | | 49 |

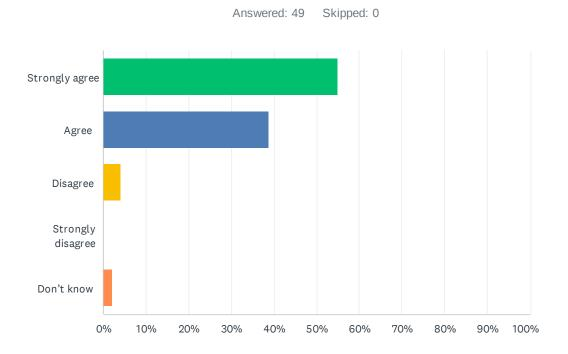
Q4 My child feels safe at this school.





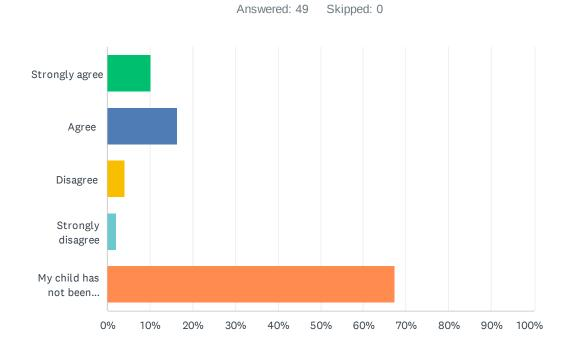
| ANSWER CHOICES | RESPONSES | |
|-------------------|-----------|----|
| Strongly agree | 59.18% | 29 |
| Agree | 38.78% | 19 |
| Disagree | 0.00% | 0 |
| Strongly disagree | 0.00% | 0 |
| Don't know | 2.04% | 1 |
| TOTAL | | 49 |

Q5 The school makes sure its pupils are well behaved.



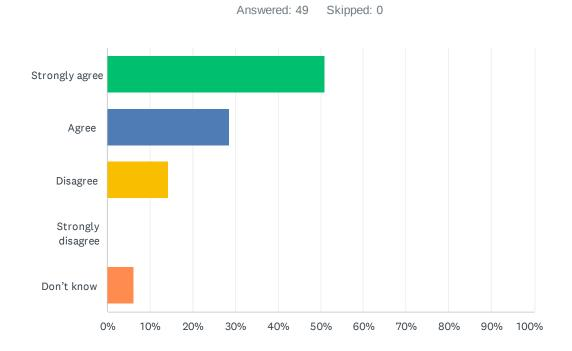
| ANSWER CHOICES | RESPONSES | |
|-------------------|-----------|----|
| Strongly agree | 55.10% | 27 |
| Agree | 38.78% | 19 |
| Disagree | 4.08% | 2 |
| Strongly disagree | 0.00% | 0 |
| Don't know | 2.04% | 1 |
| TOTAL | | 49 |

Q6 My child has been bullied and the school dealt with the bullying quickly and effectively.



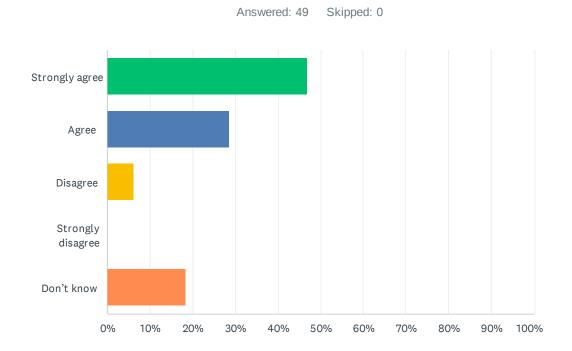
| ANSWER CHOICES | RESPONSES | |
|-------------------------------|-----------|----|
| Strongly agree | 10.20% | 5 |
| Agree | 16.33% | 8 |
| Disagree | 4.08% | 2 |
| Strongly disagree | 2.04% | 1 |
| My child has not been bullied | 67.35% | 33 |
| TOTAL | | 49 |

Q7 The school makes me aware of what my child will learn during the year.



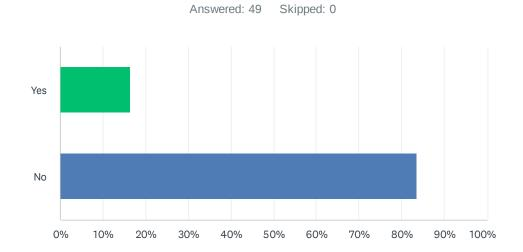
| ANSWER CHOICES | RESPONSES | |
|-------------------|-----------|----|
| Strongly agree | 51.02% | 25 |
| Agree | 28.57% | 14 |
| Disagree | 14.29% | 7 |
| Strongly disagree | 0.00% | 0 |
| Don't know | 6.12% | 3 |
| TOTAL | | 49 |

Q8 When I have raised concerns with the school they have been dealt with properly.



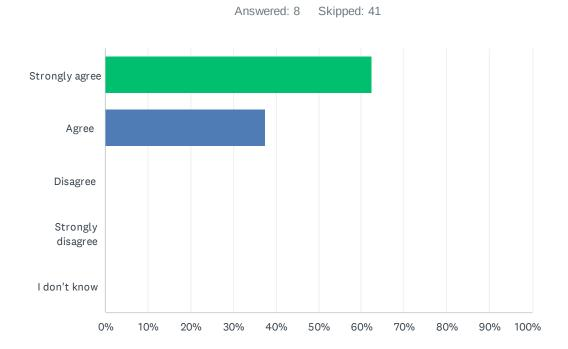
| ANSWER CHOICES | RESPONSES | |
|-------------------|-----------|----|
| Strongly agree | 46.94% | 23 |
| Agree | 28.57% | 14 |
| Disagree | 6.12% | 3 |
| Strongly disagree | 0.00% | 0 |
| Don't know | 18.37% | 9 |
| TOTAL | | 49 |

Q9 Does your child have special educational needs and/or disabilities (SEND)?



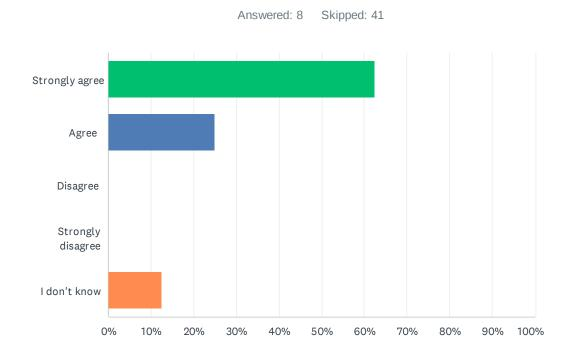
| ANSWER CHOICES | RESPONSES | |
|----------------|-----------|----|
| Yes | 16.33% | 8 |
| No | 83.67% | 41 |
| TOTAL | | 49 |

Q10 The school gives my child the support they need to succeed.



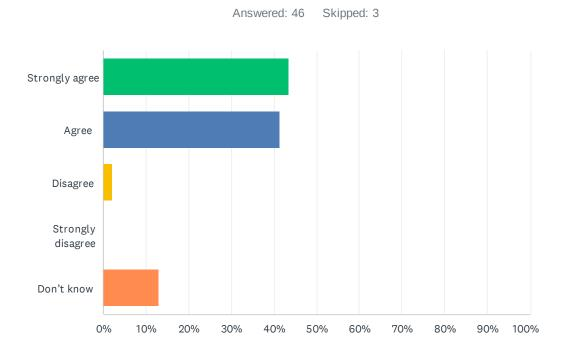
| ANSWER CHOICES | RESPONSES | |
|-------------------|-----------|---|
| Strongly agree | 62.50% | 5 |
| Agree | 37.50% | 3 |
| Disagree | 0.00% | 0 |
| Strongly disagree | 0.00% | 0 |
| I don't know | 0.00% | 0 |
| TOTAL | | 8 |

Q11 I have the opportunity, at least three times a year, to meet with school staff to discuss my child's progress.



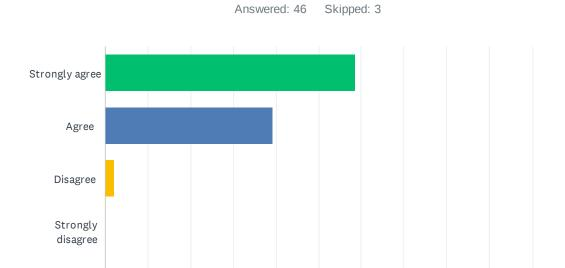
| ANSWER CHOICES | RESPONSES | |
|-------------------|-----------|---|
| Strongly agree | 62.50% | 5 |
| Agree | 25.00% | 2 |
| Disagree | 0.00% | 0 |
| Strongly disagree | 0.00% | 0 |
| I don't know | 12.50% | 1 |
| TOTAL | | 8 |

Q12 The school has high expectations for my child.



| ANSWER CHOICES | RESPONSES | |
|-------------------|-----------|----|
| Strongly agree | 43.48% | 20 |
| Agree | 41.30% | 19 |
| Disagree | 2.17% | 1 |
| Strongly disagree | 0.00% | 0 |
| Don't know | 13.04% | 6 |
| TOTAL | | 46 |

Q13 My child does well at this school.



40%

50%

60%

70%

80%

90%

100%

Don't know

0%

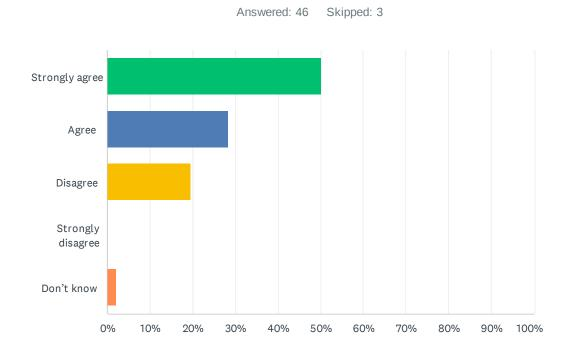
10%

20%

30%

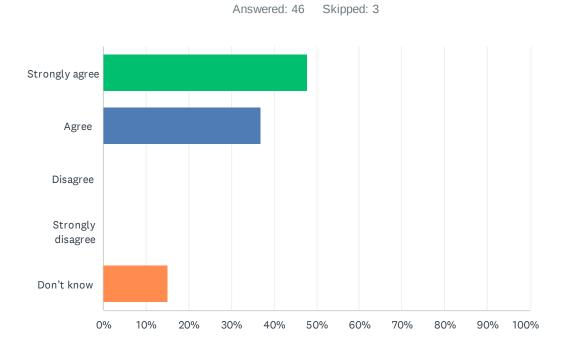
| ANSWER CHOICES | RESPONSES | |
|-------------------|-----------|----|
| Strongly agree | 58.70% | 27 |
| Agree | 39.13% | 18 |
| Disagree | 2.17% | 1 |
| Strongly disagree | 0.00% | 0 |
| Don't know | 0.00% | 0 |
| TOTAL | | 46 |

Q14 The school gives me useful information about my child's learning so I can support them.



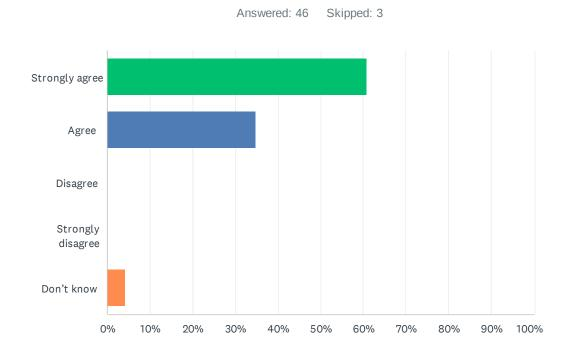
| ANSWER CHOICES | RESPONSES | |
|-------------------|-----------|----|
| Strongly agree | 50.00% | 23 |
| Agree | 28.26% | 13 |
| Disagree | 19.57% | 9 |
| Strongly disagree | 0.00% | 0 |
| Don't know | 2.17% | 1 |
| TOTAL | | 46 |

Q15 There is a good range of subjects available to my child at this school.



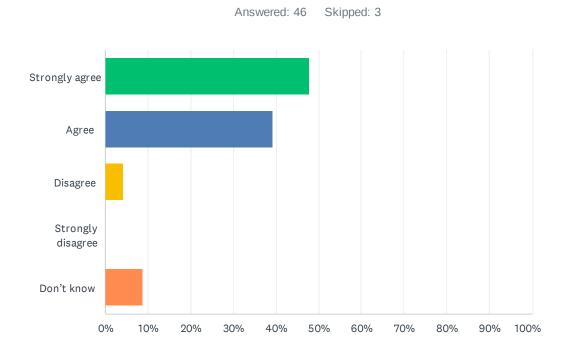
| ANSWER CHOICES | RESPONSES | |
|-------------------|-----------|----|
| Strongly agree | 47.83% | 22 |
| Agree | 36.96% | 17 |
| Disagree | 0.00% | 0 |
| Strongly disagree | 0.00% | 0 |
| Don't know | 15.22% | 7 |
| TOTAL | | 46 |

Q16 My child can take part in clubs and activities at this school.



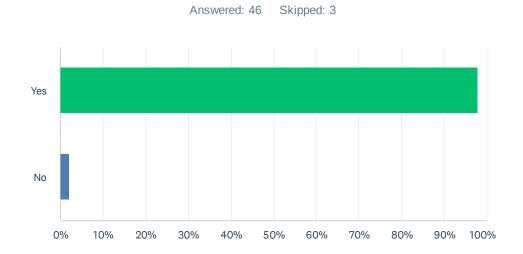
| ANSWER CHOICES | RESPONSES | |
|-------------------|-----------|----|
| Strongly agree | 60.87% | 28 |
| Agree | 34.78% | 16 |
| Disagree | 0.00% | 0 |
| Strongly disagree | 0.00% | 0 |
| Don't know | 4.35% | 2 |
| TOTAL | | 46 |

Q17 The school supports my child's wider personal development and emotional wellbeing and mental health



| ANSWER CHOICES | RESPONSES | |
|-------------------|-----------|----|
| Strongly agree | 47.83% | 22 |
| Agree | 39.13% | 18 |
| Disagree | 4.35% | 2 |
| Strongly disagree | 0.00% | 0 |
| Don't know | 8.70% | 4 |
| TOTAL | | 46 |

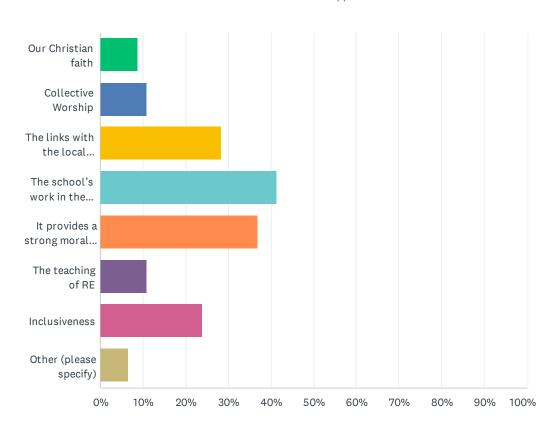
Q18 I would recommend this school to another parent.



| ANSWER CHOICES | RESPONSES | |
|----------------|-----------|----|
| Yes | 97.83% | 45 |
| No | 2.17% | 1 |
| TOTAL | | 46 |

Q19 I value my child attending a Church School because of (select as many as apply)

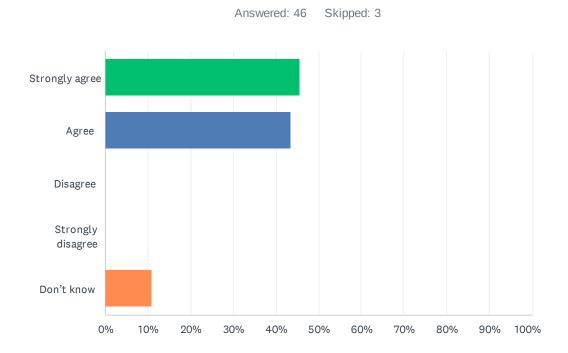




| ANSWER CHOICES | RESPONSES | |
|---------------------------------------|-----------|----|
| Our Christian faith | 8.70% | 4 |
| Collective Worship | 10.87% | 5 |
| The links with the local Church | 28.26% | 13 |
| The school's work in the community | 41.30% | 19 |
| It provides a strong moral foundation | 36.96% | 17 |
| The teaching of RE | 10.87% | 5 |
| Inclusiveness | 23.91% | 11 |
| Other (please specify) | 6.52% | 3 |
| Total Respondents: 46 | | |

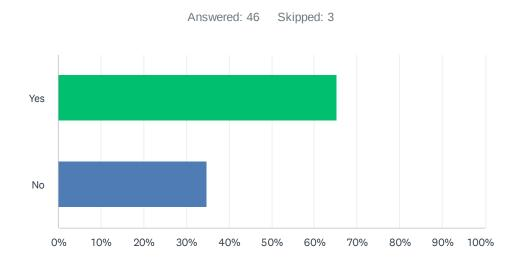
| # | OTHER (PLEASE SPECIFY) | DATE |
|---|------------------------|--------------------|
| 1 | It was in my region | 10/19/2022 5:40 PM |
| 2 | | 10/19/2022 5:07 PM |
| 3 | В | 10/19/2022 4:30 PM |

Q20 I know what the school's vision and values are and feel that these are living and breathing in the school



| ANSWER CHOICES | RESPONSES | |
|-------------------|-----------|----|
| Strongly agree | 45.65% | 21 |
| Agree | 43.48% | 20 |
| Disagree | 0.00% | 0 |
| Strongly disagree | 0.00% | 0 |
| Don't know | 10.87% | 5 |
| TOTAL | | 46 |

Q21 I know that my child's school is part of the Lincoln Anglican Academy Trust.



| ANSWER CHOICES | RESPONSES | |
|----------------|-----------|----|
| Yes | 65.22% | 30 |
| No | 34.78% | 16 |
| TOTAL | | 46 |

| # | I KNOW THIS BECAUSE | DATE |
|----|--|---------------------|
| 1 | School have told me | 10/21/2022 8:43 PM |
| 2 | I had researched schools in the area beforehand | 10/20/2022 6:18 AM |
| 3 | Don't know | 10/19/2022 6:55 PM |
| 4 | Ava came home and spoke about a lady called Jackie | 10/19/2022 5:41 PM |
| 5 | Good | 10/19/2022 5:10 PM |
| 6 | School says it is on website | 10/19/2022 4:56 PM |
| 7 | I don't know | 10/19/2022 4:29 PM |
| 8 | X | 10/14/2022 3:16 PM |
| 9 | na | 10/10/2022 11:07 AM |
| 10 | Because of the assembly | 10/7/2022 6:04 PM |
| | | |

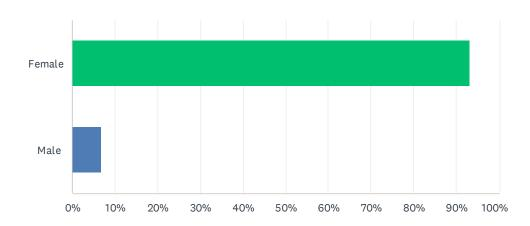
Q22 Is there anything else you would like to tell us about your child's school?

Answered: 15 Skipped: 34

| # | RESPONSES | DATE |
|----|--|---------------------|
| 1 | Quality of school dinners had declined since moving to new provider. My child previously enjoyed school dinners every day. Now I am having to provide a packed lunch several times a week as she does not like the menu choices. The sandwich choice we tried once but was very poor value for money | 11/1/2022 9:00 PM |
| 2 | This is a very good school because the teachers care | 10/21/2022 8:43 PM |
| 3 | No | 10/20/2022 1:25 PM |
| 4 | Brilliant | 10/20/2022 10:10 AM |
| 5 | N/A | 10/19/2022 7:49 PM |
| 6 | I think communication could be better as due to my child being a covid starter and not having any older children in the school I've been unaware on numerous occasions of events/information | 10/19/2022 5:41 PM |
| 7 | No | 10/19/2022 5:40 PM |
| 8 | No | 10/19/2022 5:22 PM |
| 9 | No | 10/19/2022 4:56 PM |
| 10 | No | 10/19/2022 4:30 PM |
| 11 | She is really impressed by the teachers | 10/19/2022 4:29 PM |
| 12 | They (twins) love it | 10/14/2022 3:16 PM |
| 13 | na | 10/10/2022 11:07 AM |
| 14 | My son is only in nursery and has not been attending for very long so I cannot comment on certain things but up to now the school has excelled in making my son feel comfortable and helping with his needs | 10/7/2022 6:18 PM |
| 15 | Nice if more updates on how to support your child with relevant work. | 10/7/2022 6:04 PM |

Q23 Are you...

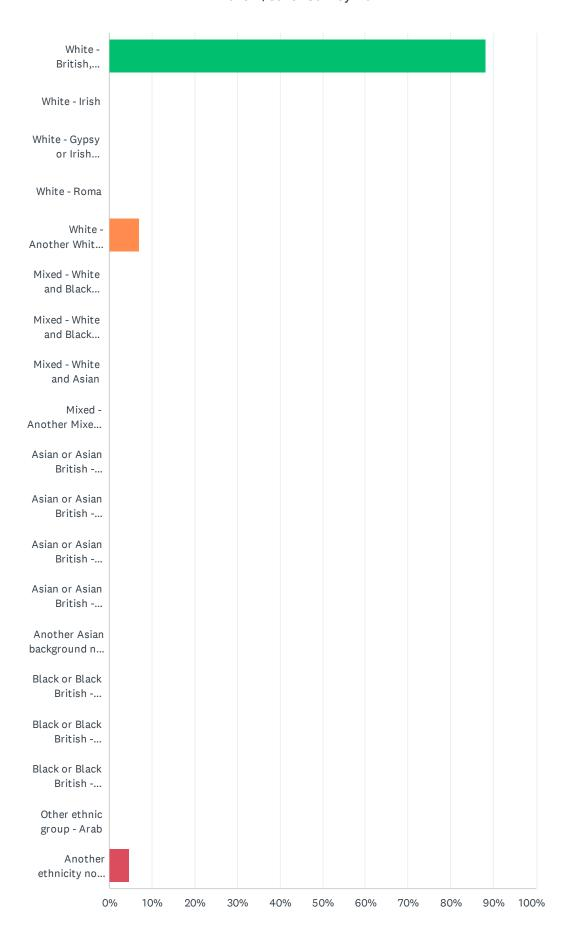
Answered: 44 Skipped: 5



| ANSWER CHOICES | RESPONSES | |
|----------------|-----------|----|
| Female | 93.18% | 41 |
| Male | 6.82% | 3 |
| TOTAL | | 44 |

Q24 What is your ethnic group?

Answered: 43 Skipped: 6



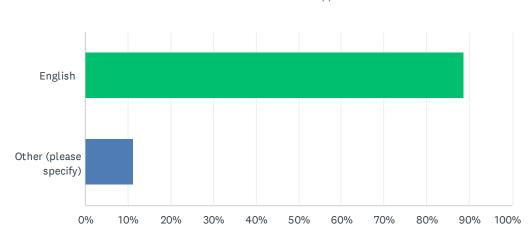
Parent/Carer Survey 2022

| ANSWER CHOICES | RESPONSES | |
|---|-----------|----|
| White - British, English, Scottish or Northern Irish | 88.37% | 38 |
| White - Irish | 0.00% | 0 |
| White - Gypsy or Irish Traveller | 0.00% | 0 |
| White - Roma | 0.00% | 0 |
| White - Another White background not listed here | 6.98% | 3 |
| Mixed - White and Black Caribbean | 0.00% | 0 |
| Mixed - White and Black African | 0.00% | 0 |
| Mixed - White and Asian | 0.00% | 0 |
| Mixed - Another Mixed or Multiple background not listed here | 0.00% | 0 |
| Asian or Asian British - Indian | 0.00% | 0 |
| Asian or Asian British - Pakistani | 0.00% | 0 |
| Asian or Asian British - Bangladeshi | 0.00% | 0 |
| Asian or Asian British - Chinese | 0.00% | 0 |
| Another Asian background not listed here | 0.00% | 0 |
| Black or Black British - Caribbean | 0.00% | 0 |
| Black or Black British - African | 0.00% | 0 |
| Black or Black British - Another Black background not listed here | 0.00% | 0 |
| Other ethnic group - Arab | 0.00% | 0 |
| Another ethnicity not listed here (please specify) | 4.65% | 2 |
| TOTAL | | 43 |
| # ANOTHER ETHNICITY NOT LISTED HERE (PLEASE SPECIEY) | DATE | |

| # | ANOTHER ETHNICITY NOT LISTED HERE (PLEASE SPECIFY) | DATE |
|---|--|---------------------|
| 1 | Vietnamese | 10/19/2022 10:07 PM |
| 2 | Vietnam | 10/19/2022 5:11 PM |

Q25 What is your main language?





| ANSWER CHOICES | RESPONSES | |
|------------------------|-----------|----|
| English | 88.64% | 39 |
| Other (please specify) | 11.36% | 5 |
| TOTAL | | 44 |

| # | OTHER (PLEASE SPECIFY) | DATE |
|---|------------------------|---------------------|
| 1 | Vietnamese | 10/19/2022 10:07 PM |
| 2 | Polish | 10/19/2022 8:45 PM |
| 3 | Bulgarian | 10/19/2022 5:40 PM |
| 4 | Vietnam | 10/19/2022 5:11 PM |
| 5 | Bulgarian | 10/19/2022 4:30 PM |